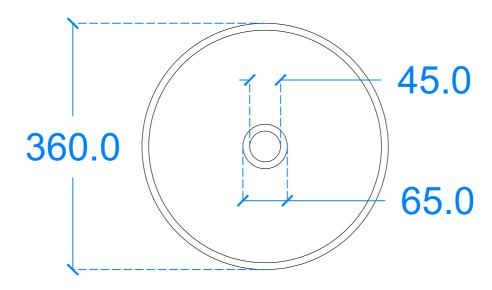
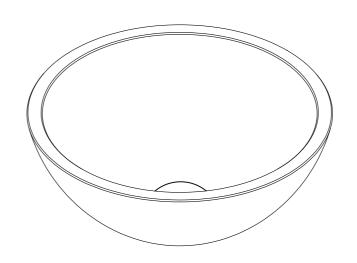
Plan View

Rena B1

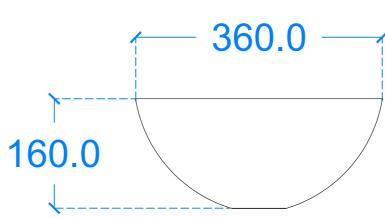


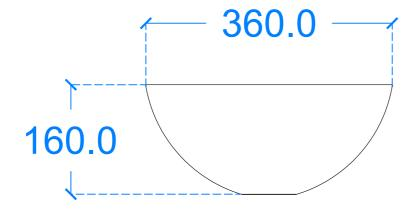


Front View

Underside View

Side View





Section A-A

10.0



General notes

Kast work to tolerances of +/-5mm, Joints 3-5mm, vertical

deflection 3mm per linear meter. It is the responsibility of the recipient (client) to check all dimensions are correct and confirm this prior to

manufacture. Kast will manufacture

only from these drawings on receipt of client confirmation and takes no responsibility for incorrect dimensions and measurements not

reported. This drawing is to be viewed in conjunction with all other contract documentation and specifications, and all other consultants drawings. All dimensions

should be checked and any discrepancies notified to Kast prior to proceeding with works. Any discrepancies found between this drawing and other documents should

be referred immediately to Kast. The author takes no responsibility for any dimensions obtained by scaling from this drawing.

Weight	Scale	Drawn by
13kg	N/A	GR

Basin Code R.B1

Unless otherwise stated, dimensions are in mm



Kast Concrete Basins Ltd

2 - 4 Meden Court

Boughton Industrial Est Nottingham NG22 9YU

+44 (0)1623 709249

info@kastconcretebasins.com

www.kastconcretebasins.com

